


Cerner Apps Access Change

8/27/2019

The Cerner Apps folder will be removed the morning of 9/10 for non-technical support personnel.



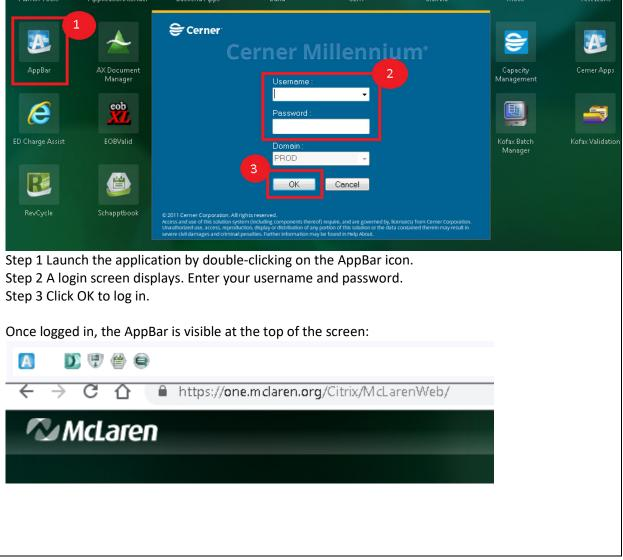
Applications previously accessed from Cerner Apps can still be ran from the Citrix Portal (one.mclaren.org) or from Cerner AppBar. See the following page for Cerner AppBar setup instructions and commonly used applications.





Example of Application Bar (AppBar) Setup

This is a onetime set up to prepare using the AppBar instead of Cerner App. Check with your manager on which applications you will need.

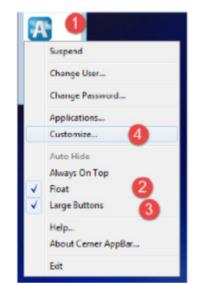






Building/Customizing your AppBar

Build and customize the AppBar with applications for your core apps. Directions are below:



Options Eattons 5				
Shove these appe as butters:				
application	Product	*		
Pakent Activity History	Corre Impire			
Falent Deficients Anelsis	PoFie			
Separate Homaton Request	PriFie			0
Fafert Locator	Pason N pro			•
Patient Product Incoiny	Pathle BB Tra		11	
Patient Pictocol N anager			Nove	Incert spa
Patient Turcking Location	Cener Integing		NOVE	Delete soc
Pending Inquisy	Pathlel General	_	J.	0.00010 101
Perioperative Document Manager	SugNet	18		
Person Supply Record	Materials Mignit			
FhaDEConversion				
Phanelior Instant Formulay B				
Phan Her I reation Formulan M.		-		
•				

Step 1 Click on the AppBar application icon.

Step 2 Check: Float... allows you to move the application around on your screen.

Step 3 Check: Large Buttons, makes life easier!

Step 4 Select Customize.

Step 5 Select the Buttons folder.

Step 6 Check the icons you want to display in the AppBar by clicking the box to the corresponding application.

Step 7 You can also move the icon order by selecting the box to the corresponding application and then the up and down arrow.

Step 8 Click OK when done.





Common Application Mapping

Application Name in Cerner Apps	Application Name in AppBar	
cschargebatchentry	Batch Charge Entry	
cschargeviewer	Charge Viewer	
csctmanager	Charge Transformation	
csmiscsetup	DB Miscellaneous Setup	
cspricingtool	DB Pricing Tool Application	
csratestructure	DB Rate Structure	
cstiermaint	DB Tiering Options Maintenance	
discernanalytics	Discern Analytics	
DA2	Discern Analytics 2.0	
deptorderentry	Department Order Entry	
desktoplauncher	Desktop Console Launcher	
explorermenu	Explorer Menu	
radonlineworklist	Online Work List	
radorderviewer	Order Viewer	
phabatchreport	Batch Report	
phadbbatchdispense	Batch Dispensing	
phadbchargecredit	Charge/Credit	
phamedmrg	Med Manager	





Common Application Mapping

Application Name in Cerner Apps	Application Name in AppBar	
pmdbdocs	Documents	
pmlaunch	Conversation Launcher	
pmoffice	Access Management Office	
powerchart	Powerchart	
saanesthesia	Anesthesia	
schapptbook	Scheduling Appointment Book	

